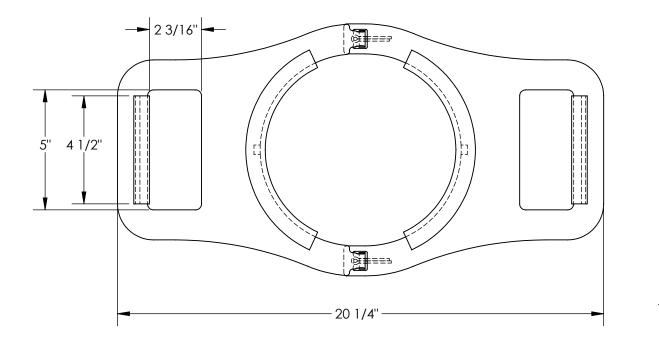
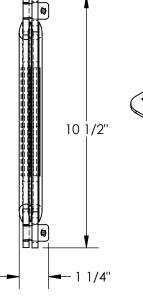
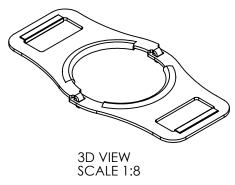
APPROX WEIGHT: 7.31 lbs. DOES NOT INCLUDE WEIGHT OF POWER OR PACKAGING!!!

APPROX WEIGHT: 7.31 lbs. *Does not include weight of power or pace* \*\*\* ANY ADDITIONS, DELETIONS, OR OMISSIONS MUST BE CORRECTED ON THIS DRAWING AS THIS DRAWING WILL BE CONSIDERED ALL INCLUSIVE \*\*\* ALL GRAPHICS PROVIDED ARE FOR REFERENCE ONLY. IF CERTAIN DIMENSIONS ARE CRITICAL PLEASE VERIFY THOSE DIMENSIONS WITH YOUR SALESPERSON







## STANDARD FEATURES

MODEL NUMBER IS CYL-M-7 OVERALL WIDTH IS 20 1/4" **OVERALL HEIGHT IS 1 1/4"** OVERALL DEPTH IS 10 1/2" MAX. CAPACITY IS 200 LBS. MAX. CYLINDER SIZE IS Ø7" FOR USE WITH Ø7" CYLINDERS **RUBBER GRIPPING ON HANDLES & CENTER** STEEL CONSTRUCTION TOUGH BAKED IN POWDER COATED YELLOW FINISH

## SPECIAL FEATURES

NONE

## DIMENSION TOLERANCE ± 1/4"

A P R O V	AND LOCAL REGULATIONS AND STANDARDS. UNITS REQUIRING APPROVAL DRAWINGS OR MODIFIED ARE NON-RETURNABLE			
Å		rawn	[ ] As ma	
L	Signed:			_Date:
	Printed Name:			
LEAD TIME WILL START UPON RECEIPT OF SIGNED APPROV				APPROVAL DRAWING
DISTRIBUTOR'S NAME:				P.O.# X
VESTIL MANUFACTURING			W.O.#	
				Å
DRA	TJM	DATE: 10/	10/13	SALES: X
REFERENCE: X SCALE: 1:4			SCALE: 1:4	FILE NAME:
QUO	TED LEAD TIME: X	QUOTE # X	1	40-007-078